JANUARY 2024

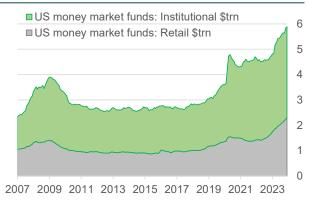
Investment Strategy Focus New Year, New Optimism

Summary

- 1. Lower monthly inflation figures underline lower central bank rates. Monthly inflation prints have declined sharply over the last 6 months. Central banks should cut interest rates starting in March. Lower deposit and money market rates could boost flows to other asset classes.
- 2. Euro area sovereign bonds deliver strong finish to 2023. Thanks to a sharp fall in bond yields over the last 2 months, euro area bonds delivered a 7% annual return last year. We remain neutral on euro area sovereign bonds at these lower yields, awaiting a better entry point.
- 3. Gold poised for further gains after +13% over 2023, supported by a weaker US dollar, lower long-term interest rates and continued central bank buying. It remains an excellent diversifier from stocks and bonds. Gold could decisively break a new all-time high in the weeks ahead.
- 4. Risks remain contained, stay positive on Equities. Our risk radar shows little cause for concern, with most components still benign. Liquidity and financial conditions support stocks. The Spanish IBEX 35, Italian FTSE MIB, Brazilian Bovespa and Mexican IPC indices lead globally.
- 5. Reiterating our top 2024 convictions. In fixed income, we favour emerging market sovereign bonds. In equities, we highlight Japanese and Latin American stocks. In alternatives, we like precious metals and energy infrastructure funds.

Contents

Asset allocation table 2	
Macro: Inflation eases, central banks to change course soon 3	
banks to change course soon 3 Prefer shorter bond duration;	
Stay with stocks 4	
Risk Radar: No particular concerns 5	
Asset Class recommendations 6	
Economic & FX tables and Team 7	
Disclaimer 8	



WHAT HAPPENS TO CASH DEPOSITS

ONCE CENTRAL BANKS REDUCE RATES?

Edmund Shing, PhD

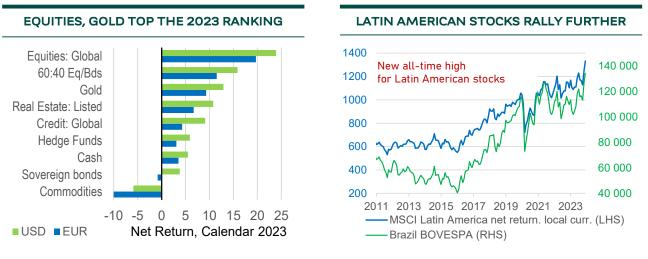


Global CIO BNP Paribas Wealth Management



Source: BNP Paribas, ICI, Bloomberg.

Stock market rebound continued in December

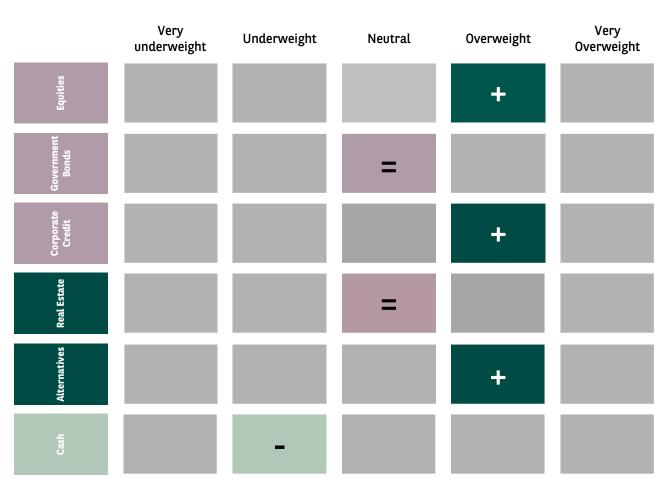


Outlook Summary

Source: BNP Paribas, Bloomberg. Note: total return indices

Source: BNP Paribas, Bloomberg. Note: total return indices

Asset Allocation: Stocks, Credit, Bonds, Gold all end 2023 higher



NB. Alternatives include Commodities, Infrastructure and Alternative UCITS/hedge funds



Macro: Inflation eases, central banks to change course soon

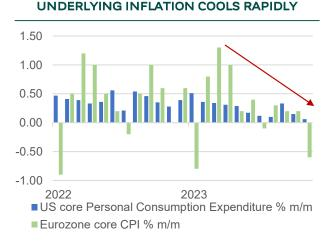
Was inflation transitory after all?

Both headline and core inflation rates have slowed sharply over the last 6 months in Europe and the US, while China has even slipped into disinflationary territory (annual core inflation of just 0.6%). Annualising the last 6 months of core inflation prints gives an underlying inflation run-rate of 1.9% for the US (core PCE) and just 0.8% for the eurozone.

Energy remains the key driver of both headline and core inflation over time – in November, euro area energy prices were falling by 11.5% annually thanks to lower oil, natural gas, and electricity prices. We should also take note of sharply slower growth in the US, and an absence of growth in the euro area.

As a result of weaker inflation and growth, the dominating economic narrative has decisively shifted since October from "higher for longer" to expectations of more rate cuts and sooner from the Federal Reserve and ECB in 2024. Today, interest rate futures markets price 6 rate cuts by the Fed and ECB by December, giving a December 2024 reference rate of 4% in the US, and 2.5% in the eurozone. Given the much higher starting point for rates in the US (5.5%) versus the eurozone (4%), we would expect more rate cuts from the Fed than from the ECB over this rate-cutting cycle.

US and European domestic manufacturing is already in recession according to PMI surveys, while consumption is slowing. The twin supports to households from falling energy costs and wage growth that is finally higher than overall inflation should underpin household spending going forwards. Lower interest rates are a further support.



Over the last 2 months, US financial conditions indices

A huge easing in financial conditions

eased to their loosest since August 2022. Long-term interest rates fell sharply, credit spreads tightened, and financial market volatility receded. This is not only a relatively immediate boon to financial markets but is also a boost to the real economy over time.

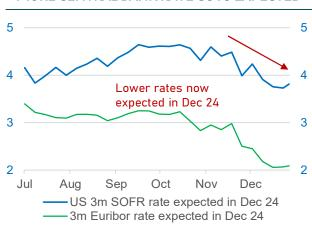
Financial markets price in too many rate cuts?

Since mid-October, the US 2-year Treasury bond yield has dropped from 5.2% to 4.3%. This reflects growing expectations of a Federal Reserve monetary policy pivot. Rather than keeping interest rates high to curb inflation, they will now focus on supporting faltering economic momentum by cutting rates rapidly.

At the same time, long-term interest rates have declined by around 1% over the same period to under 4% on the US 10-year Treasury yield and around 2% on the German 10-year Bund yield. Lower long-term inflation expectations and real yields have contributed equally to this dramatic fall in long-term rates. But the obvious question is:

Have financial markets priced too aggressive a move in central bank and long-term interest rates over the last 2-3 months?

In my opinion, it is likely that the markets are today pricing in too many 2024 rate cuts in Europe. We expect just 3 ECB rate cuts in 2024. As a result, longterm bond yields could well drift higher in the near term, as some of this sharp decline unwinds. Hence, we remain neutral on euro area sovereign bonds at these levels, awaiting a better entry point.



MORE CENTRAL BANK RATE CUTS EXPECTED

Source: BNP Paribas, Bloomberg.



Prefer shorter bond duration; Stay with stocks

Prefer shorter US bond duration

The decline in bond yields has surprised many investors both in terms of speed and magnitude. And the Fed did little to stop it at the FOMC December meeting, which further exacerbated the trend.

After falling by 57 bps in November, the US 10-year yield fell again by 47 bps in December (36 bps and 42 bps respectively for the German 10-year yield), leading to an impressive total return over the last two months for government bonds: +7% in the US and +6% in Germany.

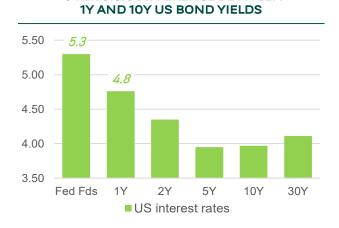
Such a rally is unlikely to continue in our view in the next few months. Issuers traditionally frontload their refinancing needs and the beginning of the year is associated with an elevated level of bond supply.

It is not certain that this supply will be easily absorbed at current yields. Hence, we think the risks are skewed to higher bond yields in the near term. As a result, we believe interest rate sensitivity should be reduced so we now switch our preference towards short-term US Treasuries. The Bloomberg US government bond index with bonds maturing between 1 and 3 years shows a yield of 4.4%.

We believe US Treasuries remain attractive and offer better value than German government bonds. The current US Treasury yield (4.1% as of 29/12/2023) remains well above the average of the last 20 years (2.4%). By comparison, the spread is smaller for German government bonds and the current level is lower: 2.3%, while the 20-year average is 1.5%.

OVER 0.8% DIFFERENCE BETWEEN

Edouard Desbonnets



Source: BNP Paribas, Bloomberg



January could be trickier for stocks, but no change in strategic positive preference for equities

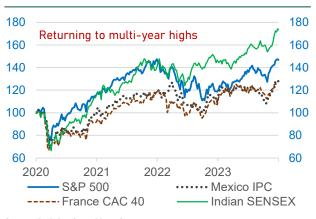
Since the end of October, abundant liquidity and dramatically improved financial conditions have propelled US stocks to a 16% rebound, and eurozone stocks to a 13% rebound to the beginning of January. Key benchmark US and European stock indices have returned close to their all-time high marks reached at the end of 2021. After such an impressive rally in such a short timespan, it is only natural to think of taking at least some profits.

But, even though any rise in long-term bond yields could temporarily halt the advance in stocks, I would not rush to cut stock exposure (except in the Magnificent Seven US mega-cap technology stocks).

2023 fund flows massively favoured money market and bond funds and ETFs, while stock funds received relatively limited inflows by comparison. We could well see a rebalancing towards stocks in January, as retail investors chase recent performance. In addition, companies themselves continue to be a source of demand for stocks as they continue their existing stock buyback programmes.

Seasonal patterns remain favourable for stocks up to May, while a number of key benchmark stock indices around the world (including the S&P 500, the Euro STOXX 50, the French CAC 40, the Japanese Nikkei 225, the Mexican PIC, and the Indian Sensex) returned close to multi-year or all-time highs. Should these indices establish new multi-year highs, there is a strong possibility of further upside momentum, as frequently occurs post key breakouts.

STOCKS IN US, EUROPE, EMERGING MARKETS THREATEN TO BREAK OUT TO NEW HIGHS



Source: BNP Paribas,. Bloomberg

Risk Radar: No particular concerns

Economic, financial market indicators stay benign

In our proprietary Risk Radar model, we monitor 9 key economic and financial market indicators that have historically given advance warning of rising risk to the global economy and financial markets.

Typically, when between 3 and 5 of these indicators are triggered (amber risk zone), this suggests that investors should watch markets more carefully, and be prepared to take a more defensive position in their portfolios.

At 6 indicators triggered and above (red risk zone), investors should definitely sell down stocks and credit and retreat to safe havens like cash, gold and government bonds. This risk radar peaked last at a reading of 5 out of 9 components in June and September 2022.

Currently, only 2 out of 9 indicators signal any concern, the US yield curve (which remains inverted, i.e. short-term yields higher than long-term yields) and the rising trend in US unemployment (the unemployment rate rising and above its own trailing 12-month moving average).

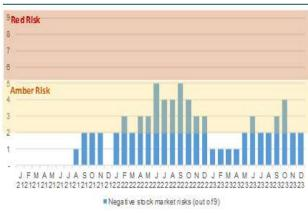
This suggests that the overall level of risk remains relatively low, supporting our positive stance on stocks and corporate credit.

3 top convictions: Latin America, EM bonds, Gold

Equities: Latin American stocks. High commodity exposure (energy, metals), robust nominal growth and appreciating currencies are three drivers of outperformance by Brazilian and Mexican stocks. Valuations remain cheap (8x P/E for Brazilian, 13x P/E for Mexican stocks) and dividend yields are attractive, while strong Brazilian real and Mexican peso momentum also helps US dollar and euro-based performance. *Latin American equity funds, ETFs.*

Fixed income: Emerging market sovereign bonds (local currency). An attractive gross yield of 6.5%, stronger EM currencies against a weaker US dollar, and emerging market central banks which are already cutting reference rates as inflation pressure weakens are all favourable factors for emerging market sovereign bonds. *Emerging market local currency sovereign bond funds, ETFs.*

Alternatives: Precious metals (gold, silver). Boosted by i) continued central bank buying, ii) lower bond yields, iii) a weaker US dollar and iv) global geopolitical tensions, gold has just reached a new alltime high. Gold has typically performed very well in the past during Fed rate-cutting periods. We like the diversification benefits of precious metals, which today are ever more valuable in a balanced portfolio. *Physical gold, silver, precious metals miners.*

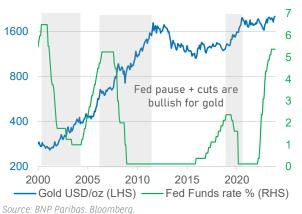


Source: BNP Paribas



BNPP WM RISK RADAR: LOW OVERALL RISK

THREE IMPRESSIVE RALLIES IN GOLD DURING FED RATE PAUSE/CUTTING CYCLES



Note: Shaded areas are Fed rate pause/cut periods

Summary of our main recommendations, by asset class

	Current Recom	Prior Recom	Constituents	We like	We avoid	Comments
Equities	+	+	Markets	UK, Japan, eurozone, Latin America, China, S. Korea Singapore and Indonesia		Look through a temporary dip to the recovery beyond. Key drivers include falling US inflation, lower long-term interest rates, improving macro liquidity, and easing energy prices. Build stock exposure gradually on market consolidations.
			Sectors	Global Health Care, Energy, Materials, EU Financials & Technology		Energy & Materials to benefit from rebounding Chinese activity, low base metals inventories. European banks should benefit from surprisingly resilient consumption, rising Net Interest Margins & rising ECB deposit rate.
			Styles/ Themes	Quality, Megatrend themes		Circular Economy, Electrification, Security, Income Growth themes
	=	=	Govies	Favour US short duration. Prefer inflation-indexed bonds		Our 10-year bond yield targets are 3.75% in the US and 2.5% in Germany in one year. Favour US and UK inflation-linked bonds.
Bonds	÷	+	Credit	US, Euro IG credit		We favour investment grade Credit, focusing on US credit on the back of decade-high yields and strong balance sheets.
	+	+	EM bonds	USD and local currency		
Сазн	-	-				
Соммо- DITIES	÷	÷		Gold Oil Industrial metals		<u>Oil (+)</u> Brent should remain in the USD 80-95 range due to gas/oil substitution & the progressive ban on Russian oil. <u>Base metals (+)</u> boosted by China's reopening in the short term, and energy transition demand in the longer term. <u>Gold (+)</u> is our preferred safe haven, weaker USD & stable LT rates should help, 12-month exp. range = USD 1900-2150.
Forex			EUR/USD			Our EUR/USD target is USD 1.15 (value of 1 euro) in 12 months. Target change for Chinese CNY and Japanese JPY – less potential for rebound.
Real Estate	=	=		Health Care, UK commercial		Unlisted real estate faces enduring headwinds from slowing economies and much higher financing rates. Prefer listed real estate.
Alternative UCITS				Long/Short Equity and Relative Value		
INFRA STRUCTURE	+	+		Energy, transportation, water		Excellent long-term returns expected from private and listed infrastructure given long-term underinvestment.



6

Economic, FX forecast tables

GDP Growth %	2023	2024	2025
United States	2,4	0,9	1,3
Japan	2,1	0,8	0,9
United Kingdom	0,5	0,0	1,1
Eurozone	0,5	0,6	1,6
Germany	-0,1	0,3	1,3
France	0,8	0,6	1,4
Italy	0,7	0,9	1,5
Emerging			
China	5,2	4,5	4,3
India*	7,5	7,0	6,5
Brazil	3,1	1,8	1,8

BNP Paribas Fo	orecasts		
CPI Inflation%	2023	2024	2025
United States	4,1	2,6	2,3
Japan	3,2	2,4	1,9
United Kingdom	7,4	2,5	2,1
Eurozone	5,5	2,0	2,0
Germany	6,1	2,4	2,1
France	5,7	2,4	1,8
Italy	6,1	1,7	1,8
Emerging			
China	0,4	1,5	1,7
India*	5,8	5,7	4,5
Brazil	4,6	3,6	3,9

* Fiscal year

Source: BNP Paribas - 20/12/2023

* Fiscal year

Source: BNP Paribas - 20/12/2023

	Country	Spei 02/01/2		Target 3 months	Target 12 months
1000	United States	EUR / USD	1,09	1,06	1,15
Against euro	United Kingdom	EUR / GBP	0,87	0,86	0,86
	Switzerland	EUR / CHF	0,93	0,95	0,98
	Japan	EUR / JPY	155,33	154	154
	Sweden	EUR / SEK	11,16	11,00	11,00
	Norway	EUR / NOK	11,30	11,30	10,80
Against dollar	Japan	USD / JPY	141,94	145	134
	Canada	USD / CAD	1,33	1,32	1,30
	Australia	AUD / USD	0,68	0,68	0,70
	New Zealand	NZD / USD	0,63	0,60	0,63
	Brazil	USD / BRL	4,90	5,00	5,00
	India	USD / INR	83,32	82,0	82,0
	China	USD / CNY	7,13	7,20	6,80

Source: BNP Paribas, Refinitiv Datastream. As at 2 January 2023

THE INVESTMENT STRATEGY TEAM

\checkmark

FRANCE

Edmund SHING Global Chief Investment Officer

Jean-Roland DESSARD Chief Investment Advisor

Isabelle ENOS Senior Investment Advisor

ITALY

Luca IANDIMARINO Chief Investment Advisor

BELGIUM

 $\overline{ }$

Philippe GIJSELS Chief Investment Advisor

Alain GERARD Senior Investment Advisor, Equities

Xavier TIMMERMANS Senior Investment Strategist, PRB

GERMANY

Stephan KEMPER Chief Investment Strategist Stefan MALY

LUXEMBOURG

Guy ERTZ Chief Investment Advisor

Edouard DESBONNETS Senior Investment Advisor, Fixed Income

ASIA

Prashant BHAYANI Chief Investment Officer, Asia

Grace TAM Chief Investment Advisor, Asia



CONNECT WITH US

fin 🖂

wealthmanagement.bnpparibas

DISCLAIMER

This marketing document is communicated by the Wealth Management Métier of BNP Paribas, a French Société Anonyme, Head Office 16 boulevard des Italiens, 75009 Paris, France, registered under number 662 042 449 RCS Paris, registered in France as a bank with the French Autorité de Contrôle Prudentiel et de résolution (ACPR) and regulated by the French Autorité des Marchés Financiers (AMF). As marketing material, it has not been prepared in accordance with legal and regulatory requirements aimed at ensuring the independence of investment research and is not subject to any prohibition on dealing ahead of its dissemination. It has not been submitted to the AMF or any other market authority.

This document is confidential and intended solely for the use of BNP Paribas SA, BNP Paribas Wealth Management SA or their affiliates ("BNP Paribas") and the persons to whom this document has been delivered. It may not be distributed, published, reproduced or disclosed by any recipient to any other person, nor may it be quoted or referred to in any document, without the prior consent of BNP Paribas.

This document is provided solely for information and shall not constitute an offer or solicitation in any state or jurisdiction in which such an offer or solicitation is not authorized, or to any person to whom it is unlawful to make such offer, solicitation or sale. It is not, and under no circumstances is it to be construed as, a prospectus.

Although the information provided herein may have been obtained from published or unpublished sources considered to be reliable and while all reasonable care has been taken in the preparation of this document, BNP Paribas does not make any representation or warranty, express or implied, as to its accuracy or completeness and does not accept responsibility for any inaccuracy, error or omission. BNP Paribas gives no warranty, guarantee or representation as to the expected or projected success, profitability, return, performance, result, effect, consequence or benefit (either legal, regulatory, tax, financial, accounting or otherwise) of any product or transaction. Investors should not place undue reliance on any theoretical historical information regarding such theoretical historical performance. This document may contain or refer to past performance; past performance is no guarantee for future performance.

The information contained in this document has been drafted without prior knowledge of your personal circumstances, including your financial position, risk profile and investment objectives.

Prior to entering into a transaction each investor should fully understand the financial risks, including any market risk associated with the issuer, the merits and the suitability of investing in any product and consult with his or her own legal, tax, financial and accounting advisors before making his or her investment. Investors should be in a position to fully understand the features of the transaction and, in the absence of any provision to the contrary, be financially able to bear a loss of their investment and willing to accept such risk. Investors should always keep in mind that the value of investments and any income from them may go down as well as up and that past performance should not be seen as an indication of future performance. Any investment in a product described herein is subject to the prior reading and understanding of the legal documentation concerning the product, and in particular the one which describes in details the rights and obligations of investors as well as the risks inherent to an investment in the product. Save as otherwise expressly agreed in writing, BNP Paribas is not acting as financial adviser or fiduciary of the investor in any transaction. The information, opinions and projections expressed herein reflect the opinion of their author at the time of writing; they are not to be relied upon as authoritative or taken in substitution for the exercise of judgment by anyone, and are subject to change without notice. Neither BNP Paribas nor any BNP Paribas Group entity accepts any liability whatsoever for any consequences that may arise from the use of information, opinions or projections contained herein.

As distributor of the products described herein, BNP Paribas may receive distribution fees on which you can obtain more information upon specific request. BNP Paribas, their employees or administrators may hold positions in these products or have dealings with their issuers.

By accepting this document, you agree to be bound by the foregoing limitations.

© BNP Paribas (2024). All rights reserved.

Pictures from Getty Images.

